## **Cambridge IGCSE**<sup>™</sup>

CANDIDATE NAME					
CENTRE NUMBER			CANDIDATE NUMBER		



MATHEMATICS 0580/41

Paper 4 (Extended) May/June 2020

2 hours 30 minutes

You must answer on the question paper.

You will need: Geometrical instruments

## **INSTRUCTIONS**

- Answer all questions.
- Use a black or dark blue pen. You may use an HB pencil for any diagrams or graphs.
- Write your name, centre number and candidate number in the boxes at the top of the page.
- Write your answer to each question in the space provided.
- Do **not** use an erasable pen or correction fluid.
- Do not write on any bar codes.
- You should use a calculator where appropriate.
- You may use tracing paper.
- You must show all necessary working clearly.
- Give non-exact numerical answers correct to 3 significant figures, or 1 decimal place for angles in degrees, unless a different level of accuracy is specified in the question.
- For  $\pi$ , use either your calculator value or 3.142.

## **INFORMATION**

- The total mark for this paper is 130.
- The number of marks for each question or part question is shown in brackets [ ].

This document has 20 pages. Blank pages are indicated.

(a)	111 2	018, Gretal earned \$32 000.		
	(i)	She paid tax of 24% on these earnings.		
		Work out the amount she paid in tax in 2018.		
			\$	[2]
	(ii)	In 2019, Gretal's earnings increased by 7%.		
		Work out her earnings in 2019.		
			\$	[2]
<b>(b)</b>	Gre	tal invests \$5000 at a rate of 2% per year compound into	erest.	
		culate the value of her investment at the end of 3 years.		
		•		
			\$	[2]
(a)	One	month Cratal sport a total of \$260 on presents	\$	[2]
(c)		e month, Gretal spent a total of \$360 on presents.	\$	[2]
(c)	She	spent $\frac{1}{5}$ of this total on presents for her parents.		[2]
(c)	She She			[2]
(c)	She She	spent $\frac{1}{5}$ of this total on presents for her parents. spent $\frac{2}{3}$ of the remaining money on presents for her frie	ends.	[2]
(c)	She She	spent $\frac{1}{5}$ of this total on presents for her parents. spent $\frac{2}{3}$ of the remaining money on presents for her frie spent the rest of the money on presents for her sisters.	ends.	[2]
(c)	She She	spent $\frac{1}{5}$ of this total on presents for her parents. spent $\frac{2}{3}$ of the remaining money on presents for her frie spent the rest of the money on presents for her sisters.	ends.	[2]
(c)	She She	spent $\frac{1}{5}$ of this total on presents for her parents. spent $\frac{2}{3}$ of the remaining money on presents for her frie spent the rest of the money on presents for her sisters.	ends.	[2]
(c)	She She	spent $\frac{1}{5}$ of this total on presents for her parents. spent $\frac{2}{3}$ of the remaining money on presents for her frie spent the rest of the money on presents for her sisters.	ends.	[2]
(c)	She She	spent $\frac{1}{5}$ of this total on presents for her parents. spent $\frac{2}{3}$ of the remaining money on presents for her frie spent the rest of the money on presents for her sisters.	ends.	[2]
(c)	She She	spent $\frac{1}{5}$ of this total on presents for her parents. spent $\frac{2}{3}$ of the remaining money on presents for her frie spent the rest of the money on presents for her sisters.	ends.	[2]
(c)	She She	spent $\frac{1}{5}$ of this total on presents for her parents. spent $\frac{2}{3}$ of the remaining money on presents for her frie spent the rest of the money on presents for her sisters.	ends.	[2]
(c)	She She	spent $\frac{1}{5}$ of this total on presents for her parents. spent $\frac{2}{3}$ of the remaining money on presents for her frie spent the rest of the money on presents for her sisters.	ends.	

	3
(d)	Arjun earned \$36515 in 2019. This was an increase of 9% on his earnings in 2018.
	Work out his earnings in 2018.
	\$ [2]
(e)	Arjun and Gretal each pay rent.
	In 2018, the ratio of the amount each paid in rent was Arjun: Gretal $= 5:7$ . In 2019, the ratio of the amount each paid in rent was Arjun: Gretal $= 9:13$ .
	Arjun paid the same amount of rent in both 2018 and 2019. Gretal paid \$290 more rent in 2019 than she did in 2018.
	Work out the amount Arjun paid in rent in 2019.

\$ ......[4]

2 The heights, *h* metres, of the 120 boys in an athletics club are recorded. The table shows information about the heights of the boys.

Height (h metres)	$1.3 < h \le 1.4$	$1.4 < h \leqslant 1.5$	$1.5 < h \leqslant 1.6$	$1.6 < h \le 1.7$	$1.7 < h \leqslant 1.8$	$1.8 < h \le 1.9$
Frequency	7	18	30	24	27	14

Frequency	7	18	30	24	27	14
(a) (i)	Write down the	e modal class.				
(ii)	Calculate an es	stimate of the m	nean height.		< h <	<u> </u>
(b) (i)	•	osen at random bility that this b		 greater than 1.3		m [4]
(ii)	Calculate the p			ıb.	eater than 1.8 m	

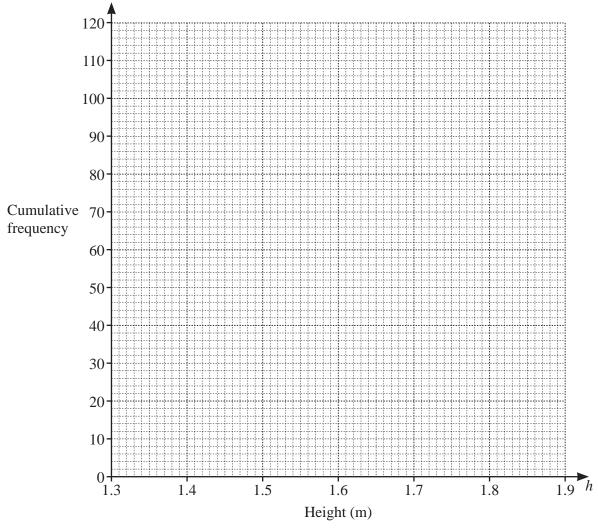
.....[4]

(c) (i) Use the frequency table on page 4 to complete the cumulative frequency table.

Height (h metres)	<i>h</i> ≤ 1.4	<i>h</i> ≤ 1.5	<i>h</i> ≤ 1.6	<i>h</i> ≤ 1.7	<i>h</i> ≤ 1.8	<i>h</i> ≤ 1.9
Cumulative frequency	7	25				

[2]

(ii) On the grid, draw a cumulative frequency diagram to show this information.



[3]

(d) Use your diagram to find an estimate for

(i) the median height,

..... m [1]

(ii) the 40th percentile.

..... m [2]

3 (a) 
$$s = ut + \frac{1}{2}at^2$$

Find the value of s when u = 5.2, t = 7 and a = 1.6.

$$s = \dots [2]$$

**PMT** 

- **(b)** Simplify.
  - (i) 3a-5b-a+2b



(ii)  $\frac{5}{3x} \times \frac{9x}{20}$ 

(c) Solve.

**(i)** 
$$\frac{15}{x} = -3$$

$$x = \dots [1]$$

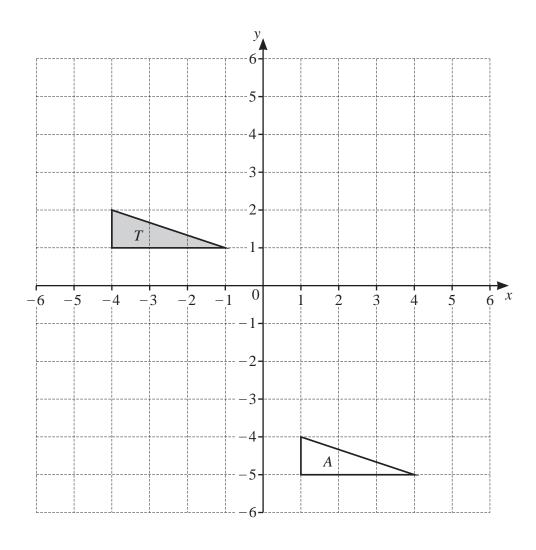
(ii) 
$$4(5-3x) = 23$$

$$x =$$
 [3]

© UCLES 2020

(d)	Simplify.	
		$(27x^9)^{\frac{2}{3}}$

(e) Expand and simplify. 
$$(3x - 5y)(2x + y)$$



- (a) Draw the image of triangle T after a reflection in the line y = -1. [2]
- (b) Draw the image of triangle T after a rotation through  $90^{\circ}$  clockwise about (0, 0). [2]
- (c) Describe fully the **single** transformation that maps triangle *T* onto triangle *A*.

5 x is an integer.

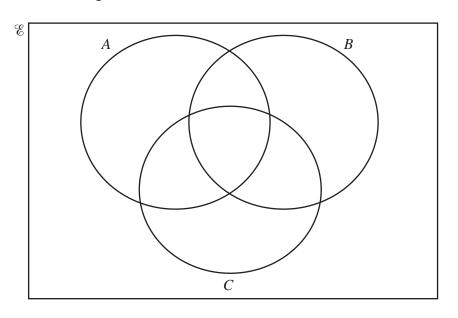
$$\mathscr{E} = \{x : 41 \leqslant x \leqslant 50\}$$

 $A = \{x : x \text{ is an odd number}\}\$ 

 $B = \{x : x \text{ is a multiple of 3}\}$ 

 $C = \{x : x \text{ is a prime number}\}\$ 

(a) Complete the Venn diagram to show this information.



[3]

**(b)** List the elements of

(i)  $A \cap C$ ,

.....[1]

(ii)  $(B \cup C)'$ .

.....[1]

(c) Find  $n(A \cap B \cap C)$ .

.....[1]

6	Raheem makes baskets and mats.
	Each week he makes x baskets and y mats.

He makes fewer than 10 mats.

The number of mats he makes is greater than or equal to the number of baskets he makes.

(a) One of the inequalities that shows this information is y < 10.

Write down the other inequality.

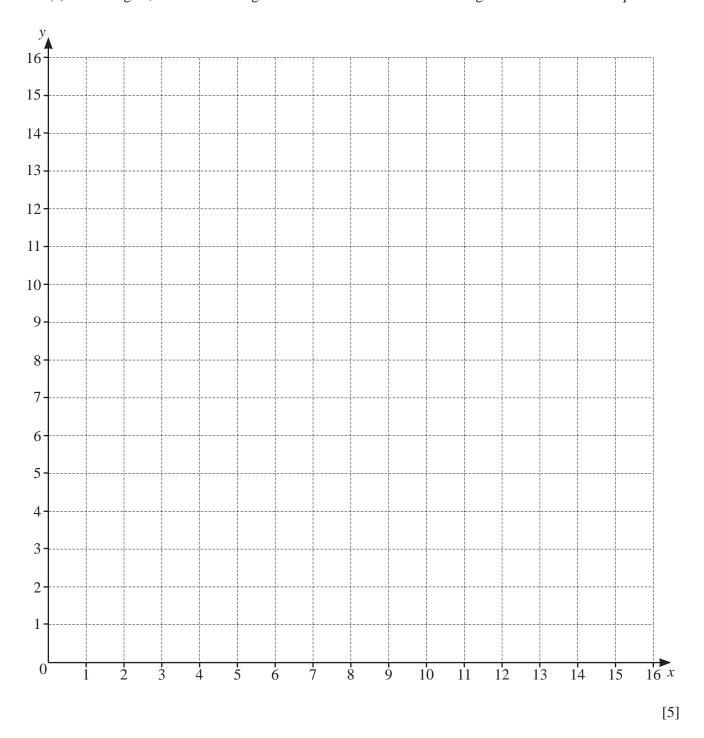
.....[1]

(b) He takes  $2\frac{1}{4}$  hours to make a basket and  $1\frac{1}{2}$  hours to make a mat. Each week he works for a maximum of 22.5 hours.

Show that  $3x + 2y \le 30$ .

[2]

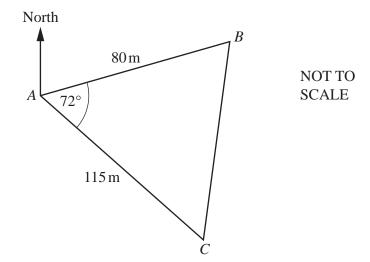
(c) On the grid, draw three straight lines and shade the **unwanted** regions to show these inequalities.



(d) He makes \$40 profit on each basket he sells and \$28 profit on each mat he sells.

Calculate the maximum profit he can make each week.

\$ ......[2]



The diagram shows the positions of three points A, B and C in a field.

(a) Show that BC is 118.1 m, correct to 1 decimal place.

[3]

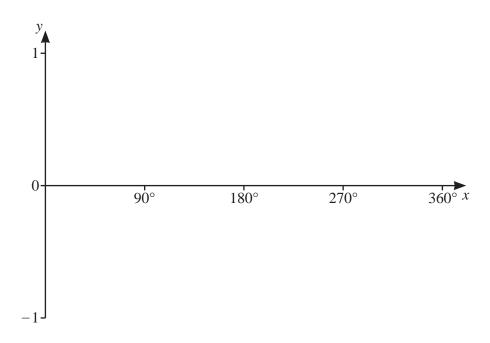
PMT

**(b)** Calculate angle *ABC*.

Angle  $ABC = \dots$  [3]

(c)	The bearing of $C$ from $A$ is 147°.		
	Find the bearing of		
	(i) $A \text{ from } B$ ,		
			[3]
	(ii) $B$ from $C$ .		
			[0]
( T)			[2]
(d)	Mitchell takes 35 seconds to run from <i>A</i> to <i>C</i> .		
	Calculate his average running speed in kilometres per hour.		
		km/h	[3]
(e)	Calculate the shortest distance from point $B$ to $AC$ .		r- 1
(0)	Carculate the shortest distance from point 2 to 170.		
			[2]
		m	[3]

(a) (i) On the axes, sketch the graph of  $y = \sin x$  for  $0^{\circ} \le x \le 360^{\circ}$ .



[2]

**PMT** 

(ii) Describe fully the symmetry of the graph of  $y = \sin x$  for  $0^{\circ} \le x \le 360^{\circ}$ .

......[2]

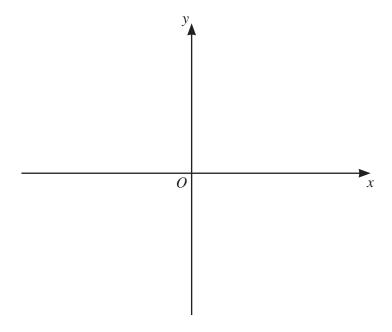
**(b)** Solve  $4\sin x - 1 = 2$  for  $0^{\circ} \le x \le 360^{\circ}$ .

 $x = \dots$  and  $x = \dots$  [3]

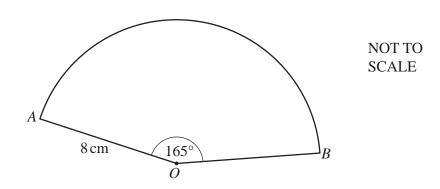
(c) (i) Write  $x^2 + 10x + 14$  in the form  $(x+a)^2 + b$ .

 [2]

(ii) On the axes, sketch the graph of  $y = x^2 + 10x + 14$ , indicating the coordinates of the turning point.



[3]



The diagram shows a sector of a circle with centre O, radius 8 cm and sector angle 165°.

(a) Calculate the total perimeter of the sector.

c	m [3	3
	111 [-	,

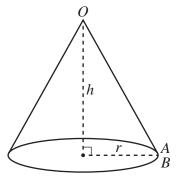
(b) The surface area of a sphere is the same as the area of the sector.

Calculate the radius of the sphere.

[The surface area, A, of a sphere with radius r is  $A = 4\pi r^2$ .]

......cm [4]

**(c)** 



NOT TO SCALE

A cone is made from the sector by joining *OA* to *OB*.

(i) Calculate the radius, r, of the cone.

r =	 cm	[2]
, –	 CIII	-

(ii) Calculate the volume of the cone. [The volume, V, of a cone with radius r and height h is  $V = \frac{1}{3}\pi r^2 h$ .]

0580/41/M/J/20

..... cm<sup>3</sup> [4]

[3]
[3]
[2]
[4]
•

- **(b)** A curve has the equation  $y = x^3 + 8x^2 + 5x$ .
  - (i) Work out the coordinates of the two turning points.

(ii) Determine whether each of the turning points is a maximum or a minimum. Give reasons for your answers.

## **BLANK PAGE**

Permission to reproduce items where third-party owned material protected by copyright is included has been sought and cleared where possible. Every reasonable effort has been made by the publisher (UCLES) to trace copyright holders, but if any items requiring clearance have unwittingly been included, the publisher will be pleased to make amends at the earliest possible opportunity.

To avoid the issue of disclosure of answer-related information to candidates, all copyright acknowledgements are reproduced online in the Cambridge Assessment International Education Copyright Acknowledgements Booklet. This is produced for each series of examinations and is freely available to download at www.cambridgeinternational.org after the live examination series.

Cambridge Assessment International Education is part of the Cambridge Assessment Group. Cambridge Assessment is the brand name of the University of Cambridge Local Examinations Syndicate (UCLES), which itself is a department of the University of Cambridge.